Cable Management





CONTENTS:

Cable Hub	2
Glovebox	<u>4</u>
Wire Basket	<u>5</u>
Cable Carrier	<u>5</u>
Felt Basket	<u>6</u>
Services Mounting Plate	7
Cable Sleeve	8
Cable Tractor	10
Cable Cover	<u>11</u>
Rectangular Umbilical	12
96mm Duct Mounted on Z Bracket	13
96mm Duct Mounted on Vertical Bracket	13
Omni Duct]2
Top Mount Plates	15
Worktop Mount Duct	<u>16</u>
Powerblade	17

1



Cable Hub - 500mm

Features:

The Cable Hub has two sets of mounting brackets at each end and can be fixed to the worktop. Please ensure it will not clash with other items fixed underneath the worktop such as table support beams or in-desk boxes.

Options:

- Cable Hub
- Cable Hub with Cable Sleeve
- · Cable Hub with Tractor

Finishes:

100% Recyclable PET:



Mid-Grey

Powder coated Mounting Brackets:

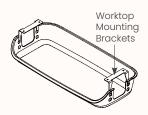




Warm

Cool

Dimensions:



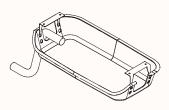
Cable Hub

Length Range 530mm

500mm (Internal)

Depth Range 250mm

Overall Height 100mm; 125mm



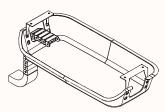
Cable Hub with Cable Sleeve

Length Range 530mm

500mm (Internal)

Depth Range 250mm

Overall Height 100mm; 125mm



Cable Hub with Tractor

Length Range 530mm

500mm (Internal)

Depth Range 250mm

Overall Height 100mm; 125mm



Cable Hub - 950mm

Features:

The Cable Hub has two sets of mounting brackets at each end and can be fixed to the worktop. Please ensure it will not clash with other items fixed underneath the worktop such as table support beams or in-desk boxes.

Options:

- Cable Hub
- Cable Hub with cable sleeve
- · Cable Hub with Tractor

Finishes:

100% Recyclable PET:



Mid-Grey

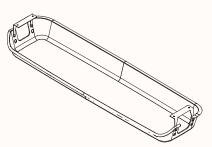
Powder coated Mounting Brackets:





Warm Grey Cool

Dimensions:



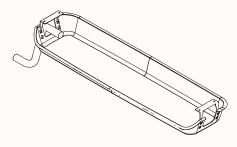
Cable Hub

Length Range 980mm

950mm (Internal)

Depth Range 250mm

Overall Height 100mm; 125mm



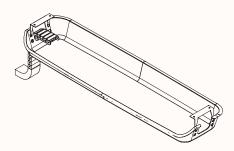
Cable Hub with Cable Sleeve

Length Range 980mm

950mm (Internal)

Depth Range 250mm

Overall Height 100mm; 125mm



Cable Hub with Tractor

Length Range 980mm

950mm (Internal)

Depth Range 250mm

Overall Height 100mm; 125mm



Glovebox

Glovebox with or without Power Plate Features:

The Glovebox is a formed PET cable dump in a fixed size. A low cost and less capacity alternative to the power plate is to order the Glovebox 'without power plate' and then separately order the Services Mount Plate.

Options:

Power plate for housing CMS soft wiring sockets

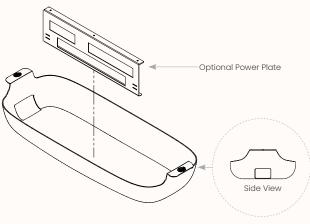
Finishes:

100% Recyclable PET:



Mid-Grey

Dimensions:



Length Range 876mm
Depth Range 325mm
Overall Height 152mm



Wire Basket & Cable Carrier

Wire Basket - 950mm

Features:

Wire Baskets are made of wire mesh folded into a range of standard basket sizes. The worktop mounting brackets are welded to the mesh and the basket is then powder coated. The basket height/depth depends on the worktop mounting brackets.

Options:

- Single Sided
- Double Sided

Finishes:

Powder coat:





Warm Grey

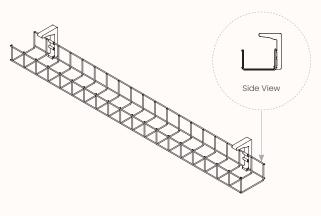








Dimensions:



Length Range 950mm Depth Range 50mm Overall Height 50mm

Cable Carrier - 500mm & 800mm

Features:

The Cable Carrier consists of an aluminium extrusion and plastic retaining clips. The extrusion fixes to the underside of the worktop and is available in two lengths. Multiple pieces can be used to create longer lengths.

Finishes:

Powder coat:





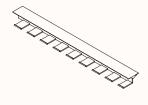
Warm





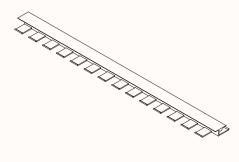


Dimensions:



Length Range

500mm



Length Range

800mm



Felt Basket

Features:

Felt Basket works in conjunction with a Cable Sleeve or a third party Umbilical to bring the cabling neatly up from the floor into the basket.

Options:

• With or without Cable Sleeve

Finishes:

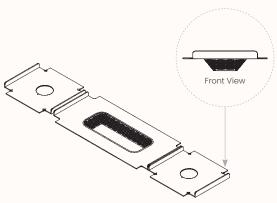
Felt:





Grev Charcon

Dimensions:



Length Range 766-2400mm
Depth Range 236-500mm
Overall Height 30mm

Max in desk box at expandable section: 400L x 150W x 120D

Services Mounting Plate

Features:

The Services Mount Plate is a simple folded sheet metal part to suit required power and data softwiring outlets. The overall plate size is fixed, and are available in two types of plates – dual and quad.

Options:

- Dual plate fit 2x data and 2x GPO
- Quad plate can fit 2x data and 4x GPO

Finishes:

Powder coat:











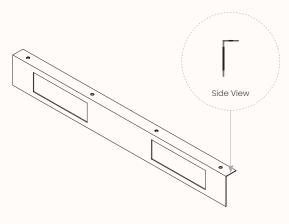
Ace

Warm Grey

ool ey

Cool White

Dimensions:



Length Range Depth Range Overall Height 520mm 25mm 65mm



Cable Sleeve

Features:

The Cable Sleeve brings the cabling neatly up from the underside of the desktop to the cable tray or floor. It pairs perfectly with the 'Felt Basket & Cable Hub', but can also be used independently. The Sleeve is a textured fabric and can safely hold 1 x Power and 2 x Data cables.

Options:

With or without Felt Basket

Finishes:

Fabric:





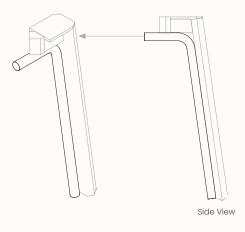


White

Black

Grey

Dimensions:



Length Range Depth Range Overall Height 25mm 1mm 1000mm



Cable Sleeve with ABS

Features:

The braided Cable Sleeve cleverly conceals the under desk cabling on all Zenith workstations. Designed with a loop at each end to attach the sleeve to the worktop and ducting or floor. Each sleeve can house a maximum of 2 power and 5 data cables. The Sleeve is a textured fabric with a matching ABS guide. It is located inside the braided Cable Sleeve to stiffen the fabric giving it a more rigid appearance. The ABS strip can be removed if desired.

Finishes:

Fabric:





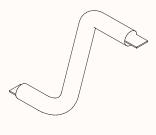


White

Black

Grey

Dimensions:



Length Range

25mm 1000mm



Cable Tractor

Features:

The Cable Tractor carries cables from the duct to the worktop and is mainly suited to height adjustable desks. It comes with end brackets and fasteners and has no internal segregation.

Finishes:

Powder coat:





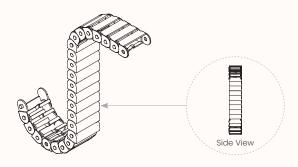


Black Ace

Warm

Cool

Dimensions:



Length Range Depth Range Overall Height 50mm 20mm 1000mm



Cable Cover

Features:

The cable cover carries cables from the floor up the workstation/table leg to the underside of the worktop. Plastic clips are screw-fixed to the leg, and an extruded cover pushes on over the cables.

Options:

• Can hold up to 3 power cables or 6 data cables

Finishes:

Plastic Clip: Black Matte

Powder coat:











Black

Warm

Cool Grey

Warm White

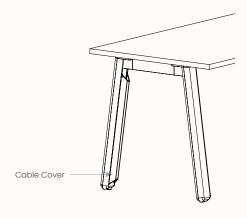
Cool

Timber:



Oak Vinyl

Dimensions:



Length Range Depth Range 49mm 34mm

Overall Height

Calculated to suit table/workstation

type & height



Rectangular Umbilical

Features:

The Rectangular Umbilical carries cables from the duct to the worktop and is mainly suited to height adjustable desks. There are two types of mounting brackets to suit different desk systems:

Rectangular Umbilical – Vertical Cable Management

The Rectangular Umbilical carries cables from the access floor to the worktop and comes with a floor base at one end and a worktop mounting bracket at the other end. The umbilical comes in a variety of lengths to suit different desk applications:

- 750mm L (suits 720 / 750H fixed height desks)
- 900mm L (suits 900H fixed height desks)
- 1050mm L (suits 1050H fixed height desks)
- 1230mm L (suits electric adjust desks)

The umbilical segment is approx. 68mm x 36mm and has internal segregation into 4 compartments.

Finishes:

Powder coat:







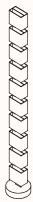








Dimensions:



Length Range Depth Range Overall Height 68mm 36mm

750/900/1000/1050/1230mm



96mm Duct Mounted on Z Bracket / Vertical Bracket

96mm Duct Mounted on Z Bracket

Features:

The 96mm Duct can be fixed to the worktop using Z-brackets. The Z-brackets offset the duct to give flexibility in the mounting position and avoid other items under the worktop.

Finishes:

Powder coat:



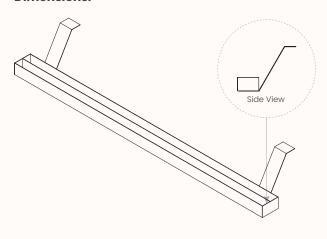








Dimensions:



Length Range Depth Range Overall Height 500-2700mm 236mm 160mm

96mm Duct Mounted on Vertical Bracket Features:

The 96mm Duct can be fixed to the worktop using vertical brackets. The Vertical Brackets provide a smaller footprint and give flexibility in the mounting position and avoid other items under the worktop.

Finishes:

Powder coat:





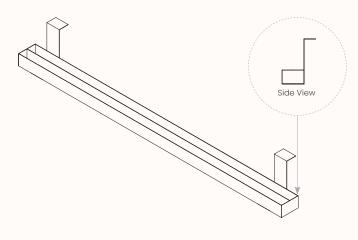
Warm







Dimensions:



Length Range Depth Range Overall Height 500-2700mm 149mm 160mm



Omni Duct

Omni Duct

Features:

Omni Duct has 3 rows of formed detail in the tray so that power and data can be segregated in the separate rows. Double or Quad GPO Inserts clip into Omni Duct.

Options:

- Cable Divider can be specified for physical separation in Omni Duct
- With or without plates

Finishes:

Powder coat:

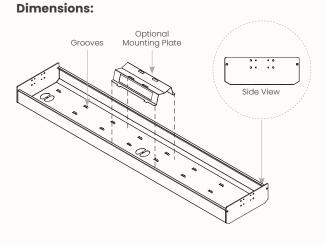












Length Range Depth Range Overall Height Variable 300mm 88mm



Top Mount Plates

Features:

Top Mount Plates are folded sheet metal parts which fix to the underside of the worktop to house power/data outlets. The Top Mount Plates are designed to seamlessly integrate with other cable management products such as the Worktop Mount Duct.

Finishes:

Powder coat:













Warm

Warm

Dimensions:

Suits CMS/Elsafe 4x GPO



CMS/Elsafe **Top Mount Plates**

Length Range 410mm Depth Range 284mm Height Range 90mm



Worktop Mount Duct

Features:

The Worktop Mount Duct is a simple folded steel cable tray compatible with multiple different power/data requirements and other cable management products such as the Top Mount Plates. The underside of the duct comes with attachment points for an umbilical to the floor.

Finishes:

Powder coat:











Black Ace

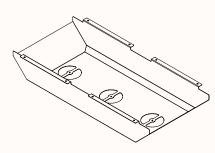
Warm Grey

Coo Grey

Warm White

Cool White

Dimensions:



Length Range Depth Range 660mm 324mm

Overall Height

110mm to suit CMS/Elsafe top mount plates



100 x 30 Powerblade & 100 x 50 Powerblade

100 x 30 Powerblade

Features:

100 x 30 Powerblade is designed to bring cabling in from the ceiling to the workstation. It can be fitted from floor or bottom of screen up to the ceiling. Can be compatible with S30 screen as well.

Finishes:

Powder coat:



Black





Warm









Dimensions:



Length Range Depth Range Overall Height 100mm 30mm Any height

(Can go to the ceiling)

100 x 50 Powerblade

Features:

100 x 50 Powerblade is designed to bring cabling in from the ceiling to the workstation. It can be fitted from floor or bottom of screen up to the ceiling. Can be compatible with S50 screen as well.

Finishes:

Powder coat:



Black



Warm







Dimensions:





Length Range Depth Range Overall Height 100mm 50mm Any height

(Can go to the ceiling)