Zenith

PRECINCT POD Alternate Run



Features:

Precinct is a modular panel system with the ability to adapt workspaces for privacy and focus through visual screening. The simple panel system is available in a range of predefined options with adjustable glides. Precinct can be equipped with power and is available in a variety of fabrics and worktop finishes.

Precinct Pod Alternate Run is available with 2, 3 or 4 workpoint positions.

Fixed Height Option:

- Fixed height worktop mounted to panels
- Support Beam is necessary when worktop width is 1401mm and over
- With or without single scallop on back edge of worktop
- Precinct fabric cable sleeve to floor (matching internal fabric)
- Umbilicals to the floor
- Grommet for Alt Run configurations

Height Adjust Option:

- Compatible with Orbis 2 stage electric, bracketed to side panels
- With or without cover 96mm duct or enclosed duct
- Zenith cable sleeve, Cable Hub or Glovebox
- Umbilical to the floor
- Grommet for Alt Run configurations

Design: ZENITH DESIGN STUDIO

Warranty: 5 years

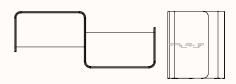
Certification: GECA, PEFC

Finishes:

Single or two tone upholstery in commercially approved fabrics, refer to ZENITH House Finishes Specification. Worktops in 25mm Laminate or Veneer.

Dimensions

Precinct Alternate Run - Fixed Height

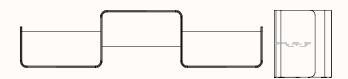


Runs of 2

- OW 2105mm (1000mm Worktop) 2505mm (1200mm Worktop) 2905mm (1400mm Worktop) 3305mm (1600mm Worktop) 3705mm (1800mm Worktop)
- OD 970/1170/1370mm
- OH 1200/1375mm

Worktop

- W 1000/1200/1400/1600/1800mm
- D 600/700/800mm
- H 720/750/1050mm
- Corner radius 100mm

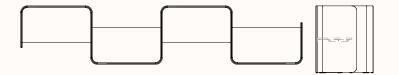


Runs of 3

- OW 3140mm (1000mm Worktop)
 3740mm (1200mm Worktop)
 4340mm (1400mm Worktop)
 4940mm (1600mm Worktop)
 5540mm (1800mm Worktop)
- OD 970/1170/1370mm
- OH 1200/1375mm

Worktop

- W 1000/1200/1400/1600/1800mm
- D 600/700/800mm
- H 720/750/1050mm
- Corner radius 100mm



Runs of 4

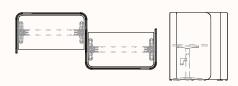
- OW 4175mm (1000mm Worktop)
 4975mm (1200mm Worktop)
 5775mm (1400mm Worktop)
 6575mm (1600mm Worktop)
 7375mm (1800mm Worktop)
- OD 970/1170/1370mm
- OH 1200/1375mm

Worktop

- W 1000/1200/1400/1600/1800mm
- D 600/700/800mm
- H 720/750/1050mm
- Corner radius 100mm

Dimensions

Precinct Alternate Run - Height Adjust



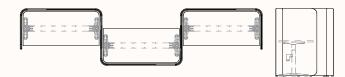
Runs of 2

- OW 2905mm (1350mm Worktop) 3305mm (1550mm Worktop) 3705mm (1750mm Worktop)
- OD 970/1170/1370mm
- OH 1200/1375mm

Worktop

- W 1350/1550/1750mm
- D 600/700/800mm
- H 610 1230mm
- Corner radius 75mm

Note: 25mm gap between panel and worktop



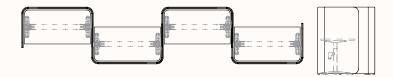
Runs of 3

- OW 4340mm (1350mm Worktop) 4940mm (1550mm Worktop) 5540mm (1750mm Worktop)
- OD 970/1170/1370mm
- OH 1200/1375mm

Worktop

- W 1350/1550/1750mm
- D 600/700/800mm
- H 610 1230mm
- Corner radius 75mm

Note: 25mm gap between panel and worktop



Runs of 4

- OW 5775mm (1350mm Worktop) 6575mm (1550mm Worktop) 7375mm (1750mm Worktop)
- OD 970/1170/1370mm
- OH 1200/1375mm

Worktop

- W 1350/1550/1750mm
- D 600/700/800mm
- H 610 1230mm

Corner radius 75mm

Note: 25mm gap between panel and worktop

