# Cable Management





#### **CONTENTS:**

Cable Hub	2
Glovebox	4
Wire Basket	<u>5</u>
Cable Carrier	<u>5</u>
Felt Basket	<u>6</u>
Services Mounting Plate	7
Cable Sleeve	8
Cable Tractor	<u>10</u>
Cable Cover	<u>11</u>
Rectangular Umbilical	12
96mm Duct Mounted on Z Bracket	13
96mm Duct Mounted on Vertical Bracket	13
Omni Duct	]2
Powerblade	15

1



# Cable Hub - 500mm

#### **Features:**

The Cable Hub has two sets of mounting brackets at each end and can be fixed to the worktop. Please ensure it will not clash with other items fixed underneath the worktop such as table support beams or in-desk boxes.

#### **Options:**

- Cable Hub
- Cable Hub with Cable Sleeve
- · Cable Hub with Tractor

#### Finishes:

#### 100% Recyclable PET:



Mid-Grey

#### **Powder coated Mounting Brackets:**

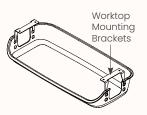




Warm

Cool

#### **Dimensions:**



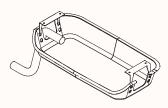
#### **Cable Hub**

Length Range 530mm

500mm (Internal)

Depth Range 250mm

Overall Height 100mm; 125mm



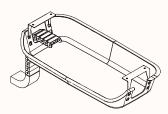
#### Cable Hub with Cable Sleeve

Length Range 530mm

500mm (Internal)

Depth Range 250mm

Overall Height 100mm; 125mm



#### **Cable Hub with Tractor**

Length Range 530mm

500mm (Internal)

Depth Range 250mm

Overall Height 100mm; 125mm



# Cable Hub - 950mm

#### **Features:**

The Cable Hub has two sets of mounting brackets at each end and can be fixed to the worktop. Please ensure it will not clash with other items fixed underneath the worktop such as table support beams or in-desk boxes.

#### **Options:**

- Cable Hub
- Cable Hub with cable sleeve
- · Cable Hub with Tractor

#### Finishes:

#### 100% Recyclable PET:



Mid-Grey

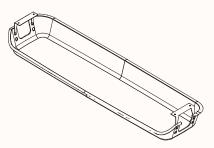
#### **Powder coated Mounting Brackets:**





Warm Grey Cool

#### **Dimensions:**



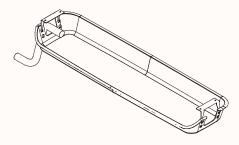
#### Cable Hub

Length Range 980mm

950mm (Internal)

Depth Range 250mm

Overall Height 100mm; 125mm



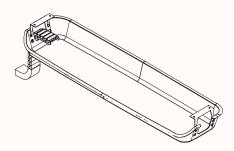
#### Cable Hub with Cable Sleeve

Length Range 980mm

950mm (Internal)

Depth Range 250mm

Overall Height 100mm; 125mm



#### Cable Hub with Tractor

Length Range 980mm

950mm (Internal)

Depth Range 250mm

Overall Height 100mm; 125mm



### **Glovebox**

### Glovebox with or without Power Plate Features:

The Glovebox is a formed PET cable dump in a fixed size. A low cost and less capacity alternative to the power plate is to order the Glovebox 'without power plate' and then separately order the Services Mount Plate.

#### **Options:**

• Power plate for housing CMS soft wiring sockets

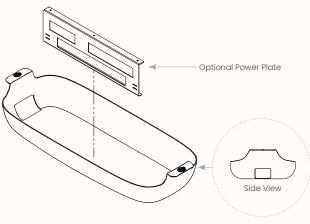
#### Finishes:

#### 100% Recyclable PET:



Mid-Grey

#### **Dimensions:**



Length Range 876mm
Depth Range 325mm
Overall Height 152mm



### Wire Basket & Cable Carrier

#### Wire Basket - 950mm

#### Features:

Wire Baskets are made of wire mesh folded into a range of standard basket sizes. The worktop mounting brackets are welded to the mesh and the basket is then powder coated. The basket height/depth depends on the worktop mounting brackets.

#### **Options:**

- Single Sided
- Double Sided

#### Finishes:

#### Powder coat:





Warm Grey

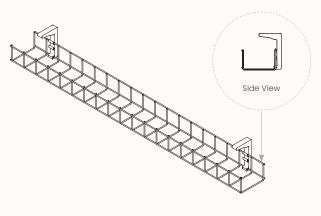






Cool White

#### **Dimensions:**



Length Range 950mm
Depth Range 50mm
Overall Height 50mm

#### Cable Carrier - 500mm & 800mm

#### **Features:**

The Cable Carrier consists of an aluminium extrusion and plastic retaining clips. The extrusion fixes to the underside of the worktop and is available in two lengths. Multiple pieces can be used to create longer lengths.

#### Finishes:

#### Powder coat:



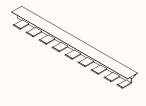






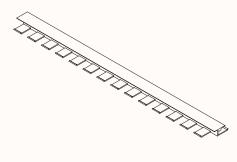


#### **Dimensions:**



Length Range

500mm



Length Range

800mm



# **Felt Basket**

#### **Features:**

Felt Basket works in conjunction with a Cable Sleeve or a third party Umbilical to bring the cabling neatly up from the floor into the basket.

#### **Options:**

• With or without Cable Sleeve

#### Finishes:

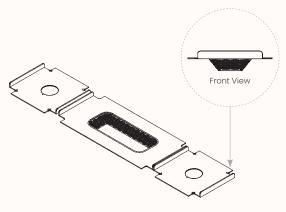
#### Felt:





Grev Charcon

#### **Dimensions:**



Length Range 766-2400mm
Depth Range 236-500mm
Overall Height 30mm

Max in desk box at expandable section: 400L x 150W x 120D



# **Services Mounting Plate**

#### **Features:**

The Services Mount Plate is a simple folded sheet metal part to suit required power and data softwiring outlets. The overall plate size is fixed, and are available in two types of plates – dual and quad.

#### **Options:**

- Dual plate fit 2x data and 2x GPO
- Quad plate can fit 2x data and 4x GPO

#### Finishes:

#### Powder coat:











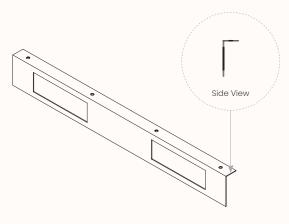
Black Ace

Warm Grey

rey

Cool White

#### **Dimensions:**



Length Range Depth Range Overall Height 520mm 25mm 65mm

7



# **Cable Sleeve**

#### **Features:**

The Cable Sleeve brings the cabling neatly up from the underside of the desktop to the cable tray or floor. It pairs perfectly with the 'Felt Basket & Cable Hub', but can also be used independently. The Sleeve is a textured fabric and can safely hold 1 x Power and 2 x Data cables.

#### **Options:**

• With or without Felt Basket

#### Finishes:

#### Fabric:





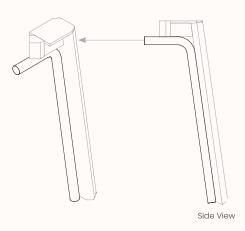


White

lack

Grey

#### **Dimensions:**



Length Range Depth Range Overall Height 25mm 1mm 1000mm



# Cable Sleeve with ABS

#### **Features:**

The braided Cable Sleeve cleverly conceals the under desk cabling on all Zenith workstations. Designed with a loop at each end to attach the sleeve to the worktop and ducting or floor. Each sleeve can house a maximum of 2 power and 5 data cables. The Sleeve is a textured fabric with a matching ABS guide. It is located inside the braided Cable Sleeve to stiffen the fabric giving it a more rigid appearance. The ABS strip can be removed if desired.

#### Finishes:

#### Fabric:





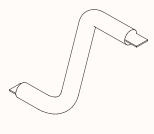
Grey



White

Black

#### **Dimensions:**



Length Range

25mm 1000mm



# **Cable Tractor**

#### **Features:**

The Cable Tractor carries cables from the duct to the worktop and is mainly suited to height adjustable desks. It comes with end brackets and fasteners and has no internal segregation.

#### Finishes:

#### Powder coat:



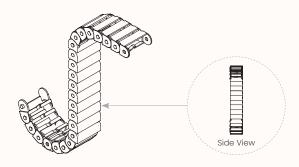




Black Ace

Warm White Cool

#### **Dimensions:**



Length Range Depth Range Overall Height 50mm 20mm 1000mm



# **Cable Cover**

#### **Features:**

The cable cover carries cables from the floor up the workstation/table leg to the underside of the worktop. Plastic clips are screw-fixed to the leg, and an extruded cover pushes on over the cables.

#### Options:

Can hold up to 3 power cables or 6 data cables

#### Finishes:

Plastic Clip: Black Matte

#### Powder coat:











Ace V

Varm Grey

Cool Grey

Warm White

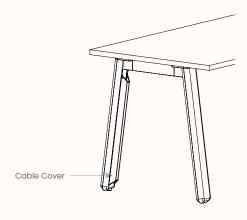
Cool White

Timber:



Oak Vinyl

#### **Dimensions:**



Length Range Depth Range 49mm 34mm

Overall Height

Calculated to suit table/workstation

type & height



# Rectangular Umbilical

#### **Features:**

The Rectangular Umbilical carries cables from the duct to the worktop and is mainly suited to height adjustable desks. There are two types of mounting brackets to suit different desk systems:

#### Rectangular Umbilical – Vertical Cable Management

The Rectangular Umbilical carries cables from the access floor to the worktop and comes with a floor base at one end and a worktop mounting bracket at the other end. The umbilical comes in a variety of lengths to suit different desk applications:

- 750mm L (suits 720 / 750H fixed height desks)
- 900mm L (suits 900H fixed height desks)
- 1050mm L (suits 1050H fixed height desks)
- 1230mm L (suits electric adjust desks)

The umbilical segment is approx. 68mm x 36mm and has internal segregation into 4 compartments.

#### Finishes:

#### **Powder coat:**







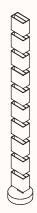









#### **Dimensions:**



Length Range Depth Range

36mm Overall Height 750/900/1000/1050/1230mm

68mm



# 96mm Duct Mounted on Z Bracket / Vertical Bracket

#### 96mm Duct Mounted on Z Bracket

#### **Features:**

The 96mm Duct can be fixed to the worktop using Z-brackets. The Z-brackets offset the duct to give flexibility in the mounting position and avoid other items under the worktop.

#### Finishes:

#### Powder coat:





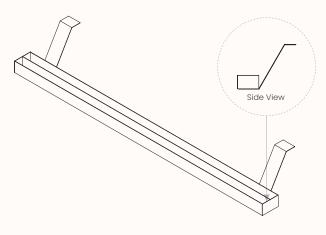
Warm







#### **Dimensions:**



Length Range Depth Range Overall Height 500-2700mm 236mm 160mm

### 96mm Duct Mounted on Vertical Bracket Features:

The 96mm Duct can be fixed to the worktop using vertical brackets. The Vertical Brackets provide a smaller footprint and give flexibility in the mounting position and avoid other items under the worktop.

#### Finishes:

#### Powder coat:





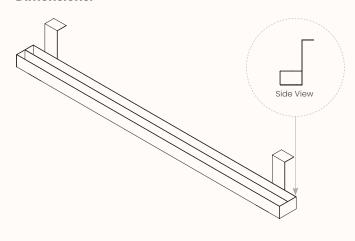
Warm







Dimensions:



Length Range Depth Range Overall Height 500-2700mm 149mm 160mm



# **Omni Duct**

#### Omni Duct

#### **Features:**

Omni Duct has 3 rows of formed detail in the tray so that power and data can be segregated in the separate rows. Double or Quad GPO Inserts clip into Omni Duct.

#### **Options:**

- Cable Divider can be specified for physical separation in Omni Duct
- With or without plates

#### Finishes:

#### Powder coat:



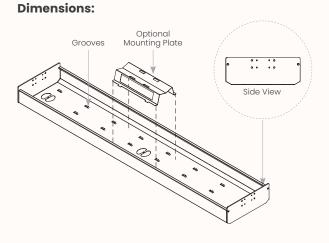








ACC 0



Length Range Depth Range Overall Height Variable 300mm 88mm



# 100 x 30 Powerblade & 100 x 50 Powerblade

#### 100 x 30 Powerblade

#### Features:

100 x 30 Powerblade is designed to bring cabling in from the ceiling to the workstation. It can be fitted from floor or bottom of screen up to the ceiling. Can be compatible with S30 screen as well.

#### Finishes:

#### **Powder coat:**



Black





Warm









**Dimensions:** 



Length Range Depth Range Overall Height 100mm 30mm Any height (Can go to the ceiling)

#### 100 x 50 Powerblade

#### **Features:**

100 x 50 Powerblade is designed to bring cabling in from the ceiling to the workstation. It can be fitted from floor or bottom of screen up to the ceiling. Can be compatible with S50 screen as well.

#### Finishes:

#### **Powder coat:**



Black



Warm







**Dimensions:** 





Length Range Depth Range Overall Height

100mm 50mm Any height

(Can go to the ceiling)