

Features:

The refined leg design of Orbis has the ability to support individual and team based work modes. With sit-stand electric adjust and fixed height options, this leg system is highly flexible. Working with CTRL, Precinct, Glovebox and the Framed screen ranges; this system can easily be transformed and customised to meet your individual requirements.

Options:

- <u>180°</u>, <u>120°</u>, <u>90°</u> & <u>Orbis Pie</u> configurations
- Fixed Height and Electric Adjust
- Worktop in 25mm
- Floorsight pucks and sensors
- Legs with feet have 10mm of levelling adjustment,
 Fixed Height with no feet have 50mm
 of levelling adjustment
- Castors: 180 Degree single desk only
- Screens: Compatibility depends on workstation configuration type. Refer to Zenith Screen Matrix
- Cable management: 96mm duct and enclosed duct, Cable Tray & Duct Bridges, Glovebox with/without internal powerplate, Wire Basket, Umbilical and Cable Sock. Compatibility depends on workstation configuration type. Refer to Zenith Cable Management Document
- CTRL Rail compatibility: Double sided rail (1-way or 2-way brackets), worktop mounted and pod mounted

Design: ZENITH DESIGN STUDIO

Warranty: 10 years

Certification: GECA, Greenguard, PEFC, FSC, AFRDI

Load Rating: Maximum dynamic load limit for all winder & electric desks is 100kg including the worktop weight.

Finishes:

Worktop: 25mm laminate, veneer or custom top Leg & frame: Powder coated in Zenith House Matt/Satin/Fine Texture range Custom colours available upon request Stocked models and colours may vary

Zenith House Powder Coat:





Olive

(Fine Texture)

Note:

Fine Texture is not suitable on Orbis Electric Adjust workstation



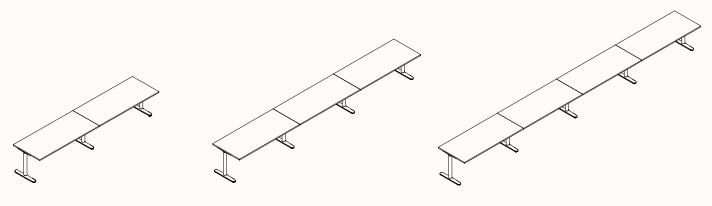
180 Degree Single

Length Range: 900-2700mm

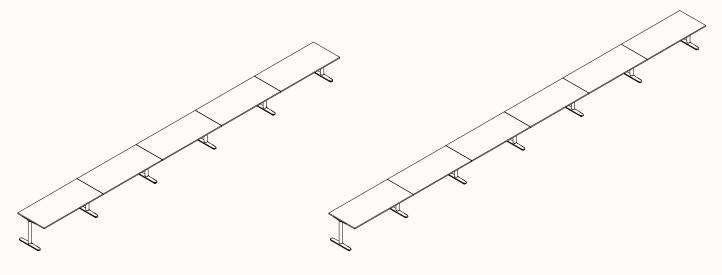
1200-2400mm (Electric Adjust)

Depth Range: 600-900mm

These measurements apply to all worktop sizes within the Orbis range.



Run of 2* Run of 3* Run of 4*



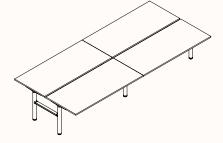
Run of 5* Run of 6*

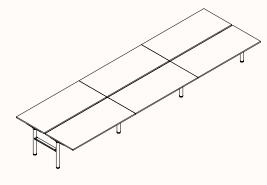
Height Range

Fixed Height: 720mm* Electric Adjust: 620-1230mm

Note: * Run of 2, 3, 4, 5, 6 is only available in Fixed Height



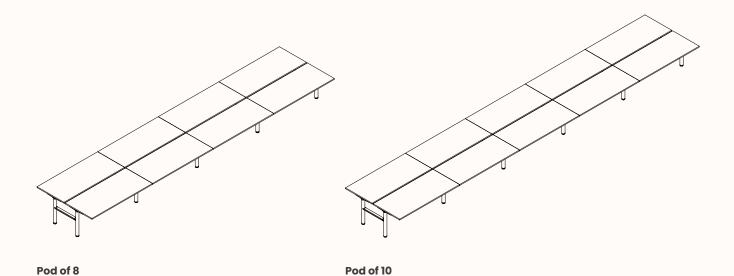


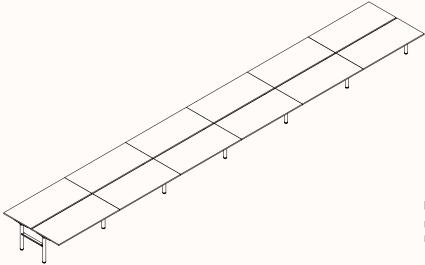


Pod of 2

Pod of 4

Pod of 6





Pod of 12

Height Range

Fixed Height: 720mm* Electric Adjust: 620-1230mm

Note: * Pods of 4, 6, 8, 10, 12 is only available in Fixed Height



120 Degree Single

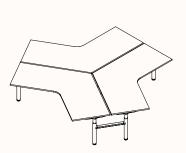
Width Range: 1200 - 2100mm

1200 - 1700mm (Electric Adjust)

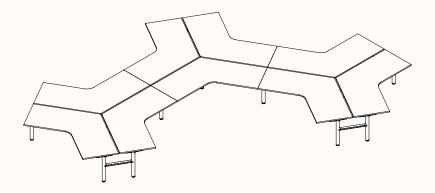
Length Range: 1200 - 2100mm

1200 - 1700mm (Electric Adjust)

Depth Range: 600 - 900mm



Pod of 3

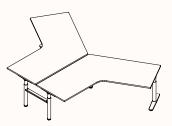


Pod of 9*

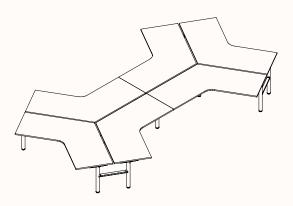
Height Range

Fixed Height: 720mm* Electric Adjust: 620-1230mm

Note: * Pod of 6 & 9 is only available in Fixed Height



Pod of 2



Pod of 6*





3 End Left Hand

Width Range: 1200 - 2700mm

1200 - 2100mm (Electric Adjust)

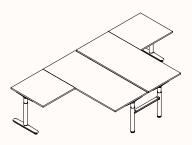
Length Range: 1200 - 2700mm

1200 - 2400mm (Electric Adjust)

Depth Range: 600 - 900mm

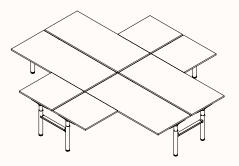


3 End Right Hand



Pod of Two

3 End Left Hand & 3 End Right Hand



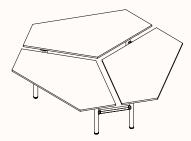
Pod of Four

 $2\,x$ 3 End Left Hand $\&\,2\,x$ 3 End Right Hand

Height Range

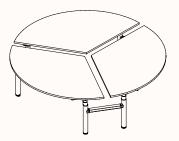
Fixed Height: 720mm Electric Adjust: 620-1230mm

Orbis Pie



TRI-POD 3

Worktop Length: 1100mm - 1300mm
Worktop Depth: 500mm - 600mm
Overall Depth: 1025mm - 1300mm



RND-POD 3

Worktop Length: 1100mm - 1300mm Worktop gap: 75-100mm



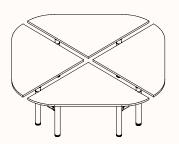
120-POD 3-2 LEG

Worktop Length: 1100mm - 1300mm
Worktop Depth: 600mm - 750mm
Overall Depth: 1225mm - 1600mm



RND-POD 4

Worktop Length: 1100mm - 1250mm Worktop gap: 25 - 100mm



SQR-POD 4

Worktop Length: 1100mm - 1300mm Worktop gap: 25 - 100mm

Note: PIE Shaped configurations only avaliable in Electric adjust

Height Range: 620mm - 1230mm (Electric Adjust)