

# PRECINCT POD Enclosed



#### **Features:**

Precinct is a modular panel system with the ability to adapt workspaces for privacy and focus through visual screening. The simple panel system is available in a range of predefined options with adjustable glides. Precinct can be equipped with power and is available in a variety of fabrics and worktop finishes.

Preciont Enclosed is available with either left hand (LH) or right hand (RH) side opening. It allows 850mm fixed ingress for wheelchair access.

## **Fixed Height Option:**

- Fixed height worktop mounted to panels
- Support Beam is necessary when worktop width is 1401mm and over
- with or without single scallop on back edge of worktop
- Precinct fabric cable sleeve to floor (matching internal fabric)
- Umbilicals to the floor

# **Height Adjust Option:**

- Compatible with Orbis 2 stage electric, bracketed to side panels
- With or without cover 96mm duct or enclosed duct
- Zenith cable sleeve, Cable Hub or Glovebox
- Umbilical to the floor

Design: ZENITH DESIGN STUDIO

Warranty: 5 years

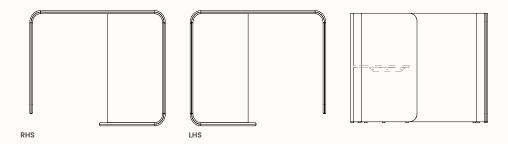
**Certification:** GECA, PEFC

#### **Finishes**:

Single or two tone upholstery in commercially approved fabrics, refer to ZENITH House Finishes Specification. Worktops in 25mm Laminate or Veneer.

1

#### **Dimensions**



## Single Enclosed RH/LH - Fixed Height

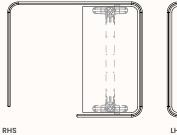
OD Worktop Width + 70mm OW Worktop Depth + 1020mm

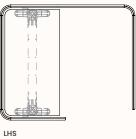
OH 1200/1375mm Entry Width 850mm

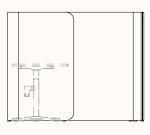
## Worktop

W 1000/1200/1400/1600/1800mm

D 600/700/800mmH 750/1050mmCorner radius 100mm







## Single Enclosed RH/LH - Height Adjustable

OD Worktop Width + 120mm
OW Worktop Depth + 1020mm

OH 1200/1375mm

### Worktop

W 1350/1550/1750mm D 600/700/800mm H 620 - 1230mm Corner radius 75mm

Note: 25mm gap between panel and worktop