Zenith

PRECINCT Screens



Features:

Precinct is a soft and frameless screen solution that is highly functional and aesthetically pleasing, creating clean and defined workspaces.

Worktop Mounted

- <u>Classic, Sweep & Elevated</u>
- Curve One Way Fold LH & RH, Curve Two Way Fold
- Flex Double Return, Flex Single Return LH & RH

Frame Mounted

- <u>Spine</u>
- Spine & End
- <u>Screen Arm</u>

On Desk

- <u>Hold on</u>
- <u>Fold me</u>

Design: ZENITH DESIGN STUDIO

Certification: GECA, PEFC

Warranty: 10 years

Finishes:

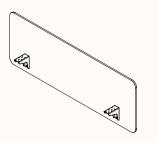
Upholstered in Zenith House Screen fabrics or COM Refer to ZENITH House Screen fabrics for full range

Worktop Mounted Classic & Sweep

- 0 30mm screen gap required for Orbis, Rumba desks with Duct and/or Glovebox
- Cannot go to floor
- Cannot be used as end/return screens

Compatibility: All workstations with 25mm and 33mm worktops

Dimensions:

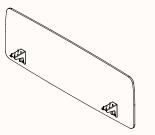


Classic

Thickness:30mmWidth Range:500mm - 2000mmHeight Range:300mm - 800mmAdjust the above / below height to suit

Screen Height Above Desk: Min: 150mm Max 500mm

Screen Height Below Desk: Min: 130mm

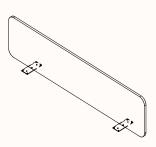


Sweep

Thickness:30mmWidth Range:500mm - 2000mmHeight Range:300mm - 800mmAdjust the above / below height to suit

Screen Height Above Desk: Min: 150mm Max: 500mm

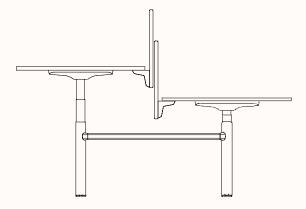
Screen Height Below Desk: Min: 130mm



Elevated

Thickness:30mmWidth Range:1200mm - 2000mmHeight Range:300mm - 500mmAdjust the above / below height to suit

Screen Height Above Desk: Min: 300mm Max: 500mm



Leg profile indicative only

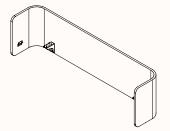


Worktop Mounted Curve

- One Way Ffold LH & RH and Two Way Fold .
- 15 30mm screen gap required for Orbis, Rumba desks with Duct and/or Glovebox •
- Worktop must have rear corners with 100mm radius .
- Curve only around 90 ° corners •
- Mounted only to 180 ° worktops •

Compatibility: Orbis 180° pod of 2 and single desk, Rumba 180° single desk, Kissen 180° single desk with 25mm and 33mm worktops

Dimensions:

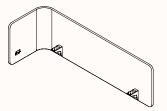


Curve- Two Way Fold

Thickness: 30mm 1200mm - 2400mm Length Range: Return Length Range: 300mm - 500mm Height: Max 800mm

Screen Height Above Desk: Min: 150mm Max: 500mm

Screen Height Below Desk: Min: 130mm

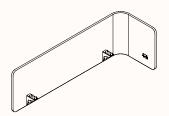


Curve- One Way Fold LH

Thickness: 30mm 1200mm - 2400mm Length Range: Return Length Range: 300mm - 800mm Max 800mm Height:

Screen Height Above Desk: Min: 150mm Max: 500mm

Screen Height Below Desk: Min: 130mm



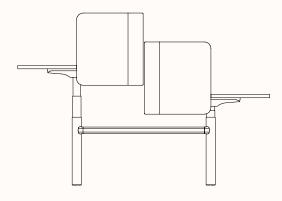
Curve- One Way Fold RH

Thickness: Length Range: Return Length Range: 300mm - 800mm Height:

30mm 1200mm - 2400mm Max 800mm

Screen Height Above Desk: Min: 150mm Max: 500mm

Screen Height Below Desk: Min: 130mm



Leg profile indicative only

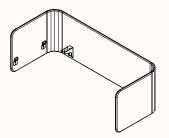


Worktop Mounted Flex

- Double Return, Single Return LH & RH
- Screen gap 12mm
- Compatible with Worktop can have square rear corners or 100mm radius
- Cannot go to floor

Compatibility: Orbis 180° pod of 2 and single desk, Rumba 180 ° single desk, Rumba 180 ° pod of 2 fixed height, Kissen 180 ° single desk with 25mm and 33mm worktops

Dimensions:



Flex - Double Return

 Thickness:
 30mm

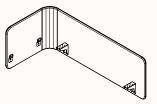
 Length Range:
 1200mm - 2400mm

 Return Length Range:
 300mm - 800mm

 Height:
 Max 1025mm

Screen Height Above Desk: Min: 150mm Max: 500mm

Screen Height Below Desk: Min: 130mm Min: 500mm

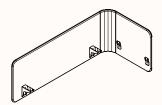


Flex - Single Return LH

Thickness:30mmLength Range:1200mm - 2400mmReturn Length Range:300mmHeight:Max 1025mm

Screen Height Above Desk: Min: 150mm Max: 500mm

Screen Height Below Desk: Min: 130mm Min: 500mm



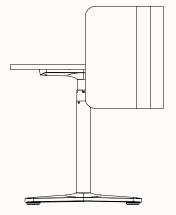
Flex - Single Return RH

Thickness:30mmLength Range:1200mmReturn Length Range:300mmHeight:Max 1029

30mm 1200mm - 2400mm 300mm Max 1025mm

Screen Height Above Desk: Min: 150mm Max: 500mm

Screen Height Below Desk: Min: 130mm Min: 500mm



Leg profile indicative only



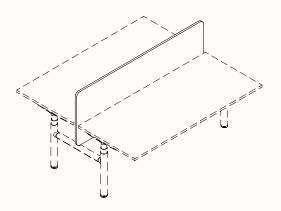
Frame Mounted Spine

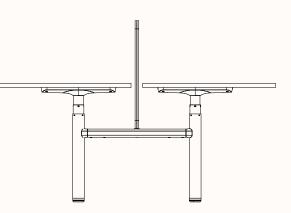
- 0 30mm screen gap
- Classic & Sweep shape
- Cannot go to floor
- Fixed to crossbeam
- The optional spine raiser lifts the bottom of the screen up above the workstation crossbeam to reduce the Screen Actual Height and improve the clearance to the cable duct. The spine raiser for Orbis = 166mm high, and for Rumba / Orbis-E = 100mm high.

Compatibility:

Orbis 180° pod of 2, Orbis 90° pod of 2-T, Orbis 90° pod of 4-X, Orbis-E 180° pod of 2 Rumba 180 ° pod of 2, Rumba 90° pod of 2-T, Rumba 90° pod of 4-X Note - Rumba with crossbeam

Dimensions:



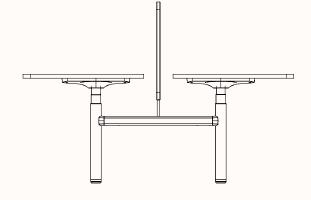


Spine

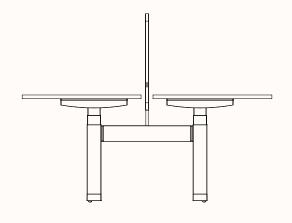
Thickness:	30mm
Length Range:	Min 1200mm - Max 2000mr
	(Must equal frame length)
Height:	Min 900mm - Max 1250mm



Leg profile indicative only



Orbis Spine Raiser To suit ORBIS 50X60 X-Beams & 60X60 X-Beams



Rumba Spine Raiser To suit RUMBA X-Beams



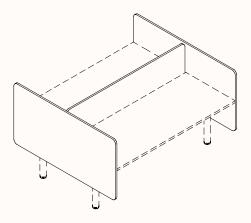
FRAME MOUNTED Spine

Frame Mounted Spine & End

- 0 30mm screen gap
- Classic shape
- Cannot go to floor
- Fixed to crossbeam
- End screen quantity: one or two ends
- Spine & End screens must be the same overall height

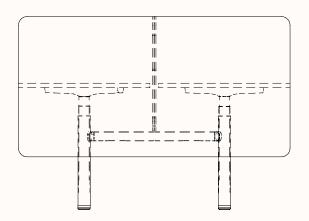
Compatibility: Orbis 180° pod of 2 & Rumba 180 ° pod of 2

Dimensions:



Spine & End

Thickness:	30mm
Spine Length Range:	1200mm - 2000mm
	(Must equal frame length)
Spine Height:	Min 900mm - Max 1250mm
End Screen Length:	Must equal frame depth
End HeighnRange:	Min 200 - Max 310mm



Leg profile indicative only

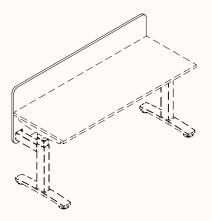
Zenith |

Frame Mounted Screen Arm

- 0 30mm Screen gap
- Classic & Sweep shape
- Cannot go to floor

Compatibility: Orbis 180° single, Orbis 90° 2 end & Orbis 90° 3 end, Rumba 180° single, Rumba 90° 2 end & Rumba 90° 3 end

Dimensions:

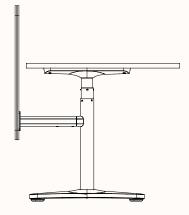


Screen Arm

Thickness:	
Length Range:	1
	(

Height Range:

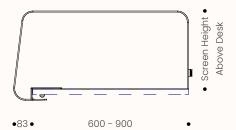
30mm 1200mm - 2000mm (Must equal frame length) 900mm - 1200mm



Leg profile indicative only



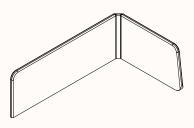
On Desk Screens



Hold On

Screen Height Abive Desk: Min: 200mm Max: 600mm

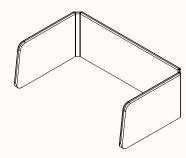
Worktop Thickness: 25/33mm



Fold Me - One Fold

Screen Length:	800 or 10
Return Length:	300 - 60
Screen Height:	350mm

00 or 1000mm 00 - 600mm 50mm



Fold Me - Two Fold

Screen Length:800 or 1000mmReturn Length:300 - 600mmScreen Height:350mm

