Cable Management





CONTENTS:

Cable Hub	2
Glovebox	4
Wire Basket	5
Services Mounting Plate	<u>6</u>
Cable Sleeve	<u>7</u>
Cable Tractor	8
Cable Tractor	9
Rectangular Umbilical	<u>10</u>
96mm Duct Mounted on Z Bracket	<u>11</u>
96mm Duct Mounted on Vertical Bracket	<u>11</u>
Cable Duct	12
Hinged Front Cable Box	13
86mm Under Desk Box	13
Cable Tray Open & Closed]4
Powerblade	15

1



Cable Hub - 500mm

Features:

The Cable Hub has two sets of mounting brackets at each end and can be fixed to the worktop at two different heights. Please ensure it will not clash with other items fixed underneath the worktop such as table support beams or in-desk boxes.

Options:

- · Cable Hub
- Cable Hub with Cable Sleeve
- · Cable Hub with Tractor

Finishes:

100% Recyclable PET:



Mid-Grey

Powder coated Mounting Brackets:

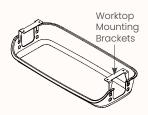




Warm

Cool

Dimensions:



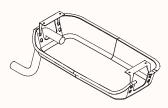
Cable Hub

Length Range 530mm

500mm (Internal)

Depth Range 250mm

Overall Height 100mm; 125mm



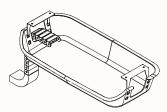
Cable Hub with Cable Sleeve

Length Range 530mm

500mm (Internal)

Depth Range 250mm

Overall Height 100mm; 125mm



Cable Hub with Tractor

Length Range 530mm

500mm (Internal)

Depth Range 250mm

Overall Height 100mm ; 125mm



Cable Hub - 950mm

Features:

The Cable Hub has two sets of mounting brackets at each end and can be fixed to the worktop. Please ensure it will not clash with other items fixed underneath the worktop such as table support beams or in-desk boxes.

Options:

- Cable Hub
- Cable Hub with cable sleeve
- · Cable Hub with Tractor

Finishes:

100% Recyclable PET:



Mid-Grey

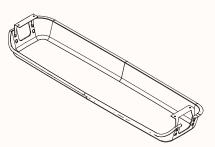
Powder coated Mounting Brackets:





Warm Grey Cool

Dimensions:



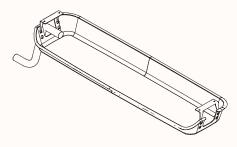
Cable Hub

Length Range 980mm

950mm (Internal)

Depth Range 250mm

Overall Height 100mm; 125mm



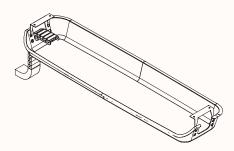
Cable Hub with Cable Sleeve

Length Range 980mm

950mm (Internal)

Depth Range 250mm

Overall Height 100mm; 125mm



Cable Hub with Tractor

Length Range 980mm

950mm (Internal)

Depth Range 250mm

Overall Height 100mm; 125mm



Glovebox

Glovebox with or without Power Plate Features:

The Glovebox is a formed PET cable dump in a fixed size. A low cost and less capacity alternative to the power plate is to order the Glovebox 'without power plate' and then separately order the Services Mount Plate.

Options:

• Power plate for housing CMS soft wiring sockets

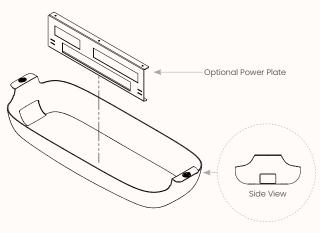
Finishes:

100% Recyclable PET:



Mid-Grey

Dimensions:



Length Range 876mm
Depth Range 325mm
Overall Height 152mm



Wire Basket

Wire Basket - 950mm

Features:

Wire Baskets are made of wire mesh folded into a range of standard basket sizes. The worktop mounting brackets are welded to the mesh and the basket is then powder coated. The basket height/depth depends on the worktop mounting brackets.

Options:

- Single Sided
- Double Sided

Finishes:

Powder coat:





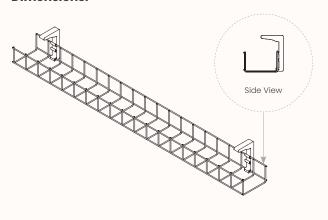
Warm Grey







Dimensions:



Length Range Depth Range Overall Height 950mm 50mm 50mm



Services Mounting Plate

Features:

The Services Mount Plate is a simple folded sheet metal part to suit required power and data softwiring outlets. The overall plate size is fixed, and are available two types of plates – dual and quad.

Options:

- Dual plate fit 2x data and 2x GPO
- Quad plate can fit 2x data and 4x GPO

Finishes:

Powder coat:









Ace Black

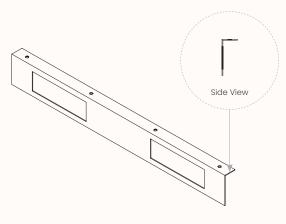
Warm Grey

Coo Grey

Warn White

Cool White

Dimensions:



Length Range Depth Range Overall Height 520mm 25mm 65mm

6



Cable Sleeve with ABS

Features:

The braided Cable Sleeve cleverly conceals the under desk cabling on all Zenith workstations. Designed with a loop at each end to attach the sleeve to the worktop and ducting or floor. Each sleeve can house a maximum of 2 power and 5 data cables. The Sleeve is a textured fabric with a matching ABS guide. It is located inside the braided Cable Sleeve to stiffen the fabric giving it a more rigid appearance. The ABS strip can be removed if desired.

Finishes:

Fabric:





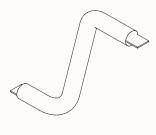


White

Black

Grey

Dimensions:



Length Range

25mm 1000mm

7



Cable Tractor

Features:

The Cable Tractor carries cables from the duct to the worktop and is mainly suited to height adjustable desks. It comes with end brackets and fasteners and has no internal segregation.

Finishes:

Powder coat:



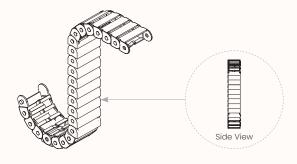




Black Ace

Warm White Cool

Dimensions:



Length Range Depth Range Overall Height 50mm 20mm 1000mm



Cable Cover

Features:

The cable cover carries cables from the floor up the workstation/table leg to the underside of the worktop. Plastic clips are screw-fixed to the leg, and an extruded cover pushes on over the cables.

Options:

• Can hold up to 3 power cables or 6 data cables

Finishes:

Plastic Clip: Black Matte

Powder coat:











Ace

Warm Grey

ool ey

Warm White

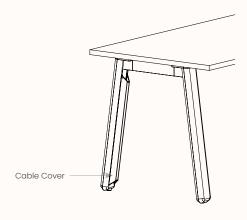
Cool White

Timber:



Oak Vinyl

Dimensions:



Length Range Depth Range 49mm 34mm

Overall Height

Calculated to suit table/workstation

type & height



Rectangular Umbilical

Features:

The Rectangular Umbilical carries cables from the duct to the worktop and is mainly suited to height adjustable desks. There are two types of mounting brackets to suit different desk systems:

Rectangular Umbilical – Vertical Cable Management

The Rectangular Umbilical carries cables from the access floor to the worktop and comes with a floor base at one end and a worktop mounting bracket at the other end. The umbilical comes in a variety of lengths to suit different desk applications:

- 750mm L (suits 720 / 750H fixed height desks)
- 900mm L (suits 900H fixed height desks)
- 1050mm L (suits 1050H fixed height desks)
- 1230mm L (suits electric adjust desks)

The umbilical segment is approx. 68mm x 36mm and has internal segregation into 4 compartments.

Finishes:

Powder coat:









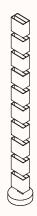








Dimensions:



Length Range 68mm Depth Range 36mm

Overall Height 750/900/1000/1050/1230mm



96mm Duct Mounted on Z Bracket / Vertical Bracket

96mm Duct Mounted on Z Bracket

Features:

The 96mm Duct can be fixed to the worktop using Z-brackets. The Z-brackets offset the duct to give flexibility in the mounting position and avoid other items under the worktop.

Finishes:

Powder coat:





Warm

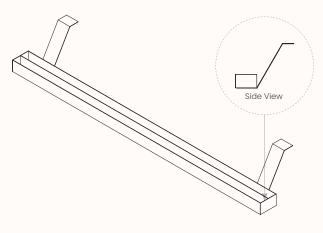






ool Warm ey White '

Dimensions:



Length Range Depth Range Overall Height 500-2700mm 236mm 160mm

96mm Duct Mounted on Vertical Bracket Features:

The 96mm Duct can be fixed to the worktop using vertical brackets. The Vertical Brackets provide a smaller footprint and give flexibility in the mounting position and avoid other items under the worktop.

Finishes:

Powder coat:





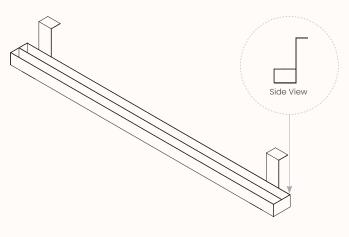
Warm







Dimensions:



Length Range Depth Range Overall Height 500-2700mm 149mm 160mm



Cable Duct

Features:

The Cable Duct is a simple folded sheet metal part with variable sizing. The length, width, height and front flange height of the Cable Duct are variable. The Cable Ducts are compatible with all workstations/tables.

Finishes:

Powder coat:











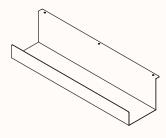
Black Ace

Warm Grey

Coo

Cool White

Dimensions:



Length Range Depth Range Overall Height min 300 to max 1250mm min 90 to max 150mm min 90 to max 150mm



Hinged Front Cable Box & 86mm Under Desk Box

Hinged Front Cable Box

Features:

The Cable Box is folded sheet metal and has a hinged door to give access to internal cabling. The door has a magnetic closure and there is a cutout at each end of the Cable Box for cables to pass through. The length, width and height of the Cable Box & hinged door are variable. The hinged-front Cable Boxes are compatible with all workstations/tables.

Finishes:

Powder coat:



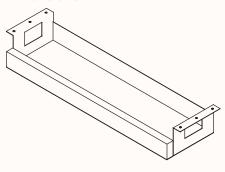








Dimensions:



Length Range Depth Range Overall Height min 400 to max 1300mm min 150 to max 300mm min 90 to max 250mm

86mm Under Desk Box

Features:

The 86mm Cable Box suits 86mm sockets.
There are 4 types of 86mm Cable Boxes:
Single Row Type A, Single Row Type B, Double Row Type A,
Double Row Type B.

For each type of 86mm cable box there are 3 standard sizes available: 410mm, 510mm, 610mm
The 86mm cable boxes are compatible with all workstations/tables.

Finishes:

Powder coat:



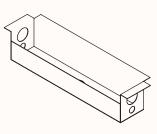








Dimensions:



Length Range Depth Range 410mm; 510mm 610mm 86mm



Cable Tray Open & Closed

Cable Tray Open

Features:

The Open Cable Tray is a folded & powder coated sheet metal tray and is available in two types – 'flange in' and 'flange out'. The open Cable Tray has a range of fixed standard sizes.

The Open Cable Tray can also be ordered as variable. For variable trays the length, width, height and flange height must be specified for each order. The 'flange out' variable tray has optional closed ends. The Open Cable Trays are compatible with all workstations/tables.

Finishes:

Powder coat:





Warm



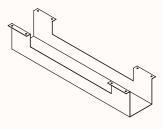




ool Warm ey White

Cool White

Dimensions:



Length Range Depth Range Overall Height 520mm; 800mm; 1000mm

150mm 150mm

Cable Tray Closed

Features:

The Closed Cable Tray is a folded & powder coated sheet metal tray and is available in two types – 'flange in' and 'flange out'. The 'flange in' type has a smaller footprint but requires two slots on the bottom face to give access to the fasteners. The 'flange out' type has a bigger footprint but has no slots on the bottom.

The length, width, height, front & back flange height of the Closed Cable Tray are variable and must be specified for each order. The Closed Cable Trays are compatible with all workstations/tables.

Finishes:

Powder coat:





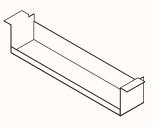
Warm







Dimensions:



Length Range Height Depth min 400 to max 1300mm min 90 to max 250mm min 150 to max 300mm



96mm Powerblade

Features:

The 96mm Powerblade carries cables from the access floor to the 96mm duct. The 96mm duct can be fixed to the desk frame or the worktop (depending on the desk system). 96mm Powerblades are available in the following types:

 Silhouette 720H or 750H (suits any 96mm duct on Z-brackets or vertical brackets mounted to the worktop – therefore can be used on other desk frames such as Kissen, Epic Plus)

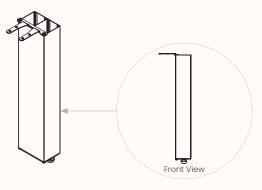
Finishes:

Powder coat:



l Warm White

Dimensions:



Length Range Depth Range Overall Height 96mm 60mm Variable