

Cable Management



CONTENTS:

Cable Hub	<u>2</u>
Glovebox	<u>4</u>
Wire Basket	5
Cable Carrier	5
Services Mounting Plate	<u>6</u>
Cable Sleeve	7
Cable Tractor	8
Cable Cover	9
Rectangular Umbilical	<u>10</u>
96mm Duct Mounted on Z Bracket	<u>11</u>
96mm Duct Mounted on Vertical Bracket	<u>11</u>
Powerblade	12

Cable Hub - 500mm

Features:

The Cable Hub has two sets of mounting brackets at each end and can be fixed to the worktop. Please ensure it will not clash with other items fixed underneath the worktop such as table support beams or in-desk boxes.

Options:

- Cable Hub
- Cable Hub with Cable Sleeve
- . Cable Hub with Tractor

Finishes:

100% Recyclable PET:



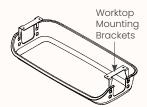
Mid-Grey

Powder coated Mounting Brackets:



Warm Grey

Dimensions:

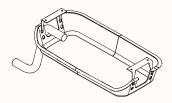


Cable Hub

Length Range

Depth Range Overall Height 500mm (Internal) 250mm 100mm ; 125mm

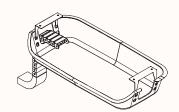
530mm



Cable Hub with Cable Sleeve

Length Range Depth Range Overall Height

530mm 500mm (Internal) 250mm 100mm ; 125mm



Cable Hub with Tractor

Length Range
Depth Range
Overall Height

530mm 500mm (Internal) 250mm 100mm ; 125mm

Cable Hub - 950mm

Features:

The Cable Hub has two sets of mounting brackets at each end and can be fixed to the worktop. Please ensure it will not clash with other items fixed underneath the worktop such as table support beams or in-desk boxes.

Options:

- Cable Hub
- Cable Hub with cable sleeve
- Cable Hub with Tractor

Finishes:

100% Recyclable PET:



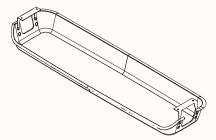
Mid-Grey

Powder coated Mounting Brackets:



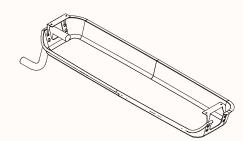
Warm Grey Cool Grey

Dimensions:



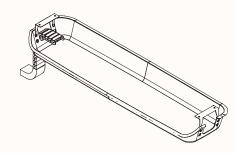
Cable Hub

Length Range Depth Range Overall Height 980mm 950mm (Internal) 250mm 100mm ; 125mm



Cable Hub with Cable Sleeve

Length Range Depth Range Overall Height 980mm 950mm (Internal) 250mm 100mm ; 125mm



Cable Hub with Tractor

Length Range
Depth Range

Overall Height

980mm 950mm (Internal) 250mm 100mm ; 125mm

Glovebox

Glovebox with or without Power Plate Features:

The Glovebox is a formed PET cable dump in a fixed size. A low cost and less capacity alternative to the power plate is to order the Glovebox 'without power plate' and then separately order the Services Mount Plate.

Options:

• Power plate for housing CMS soft wiring sockets

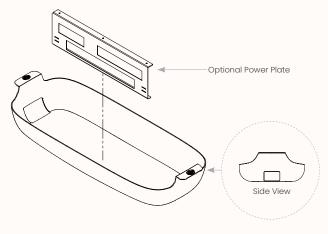
Finishes:

100% Recyclable PET:



Mid-Grey

Dimensions:



Length Range	876mm
Depth Range	325mm
Overall Height	152mm



Wire Basket & Cable Carrier

Wire Basket - 950mm

Features:

Wire Baskets are made of wire mesh folded into a range of standard basket sizes. The worktop mounting brackets are welded to the mesh and the basket is then powder coated. The basket height/depth depends on the worktop mounting brackets.

Options:

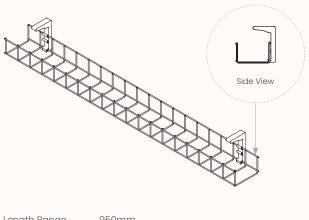
- Single Sided
- Double Sided

Finishes:

Powder coat:



Dimensions:



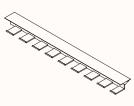
Length kunge
Depth Range
Overall Height

950mm 50mm 50mm

Cable Carrier - 500mm & 800mm Features:

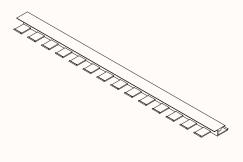
The Cable Carrier consists of an aluminium extrusion and plastic retaining clips. The extrusion fixes to the underside of the worktop and is available in two lengths. Multiple pieces can be used to create longer lengths.





Length Range

500mm



Length Range

800mm



Services Mounting Plate

Features:

The Services Mount Plate is a simple folded sheet metal part to suit required power and data softwiring outlets. The overall plate size is fixed, and are available in two types of plates – dual and quad.

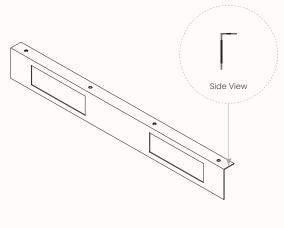
Options:

- Dual plate fit 2x data and 2x GPO
- Quad plate can fit 2x data and 4x GPO

Finishes:



Dimensions:



Length Range	520mm
Depth Range	25mm
Overall Height	65mm



Cable Sleeve with ABS

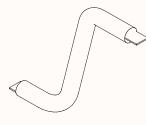
Features:

The braided Cable Sleeve cleverly conceals the under desk cabling on all Zenith workstations. Designed with a loop at each end to attach the sleeve to the worktop and ducting or floor. Each sleeve can house a maximum of 2 power and 5 data cables. The Sleeve is a textured fabric with a matching ABS guide. It is located inside the braided Cable Sleeve to stiffen the fabric giving it a more rigid appearance. The ABS strip can be removed if desired.

Finishes:



Dimensions:



DIA	
Length	Range

25mm 1000mm

7

Cable Tractor

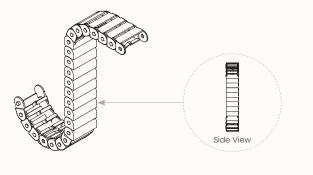
Features:

The Cable Tractor carries cables from the duct to the worktop and is mainly suited to height adjustable desks. It comes with end brackets and fasteners and has no internal segregation.

Finishes:



Dimensions:



Length Range Depth Range Overall Height 50mm 20mm 1000mm



Cable Cover

Features:

The cable cover carries cables from the floor up the workstation/table leg to the underside of the worktop. Plastic clips are screw-fixed to the leg, and an extruded cover pushes on over the cables.

Options:

• Can hold up to 3 power cables or 6 data cables

Finishes:

Plastic Clip: Black Matte

Powder coat:



Timber:



Oak Vinyl

Dimensions:



Length Range Depth Range Overall Height 49mm 34mm Calculated to suit table/workstation type & height



Rectangular Umbilical

Features:

The Rectangular Umbilical carries cables from the duct to the worktop and is mainly suited to height adjustable desks. There are two types of mounting brackets to suit different desk systems:

Rectangular Umbilical – Vertical Cable Management

The Rectangular Umbilical carries cables from the access floor to the worktop and comes with a floor base at one end and a worktop mounting bracket at the other end. The umbilical comes in a variety of lengths to suit different desk applications:

- 750mm L (suits 720 / 750H fixed height desks)
- 900mm L (suits 900H fixed height desks)
- 1050mm L (suits 1050H fixed height desks)
- 1230mm L (suits electric adjust desks)

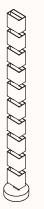
The umbilical segment is approx. 68mm x 36mm and has internal segregation into 4 compartments.

Cool White

Finishes:



Dimensions:



Length Range Depth Range Overall Height 68mm 36mm 750/900/1000/1050/1230mm



96mm Duct Mounted on Z Bracket / Vertical Bracket

96mm Duct Mounted on Z Bracket Features:

The 96mm Duct can be fixed to the worktop using Z-brackets. The Z-brackets offset the duct to give flexibility in the mounting position and avoid other items under the worktop.



Side View 500-2700mm

Length Range
Depth Range
Overall Height

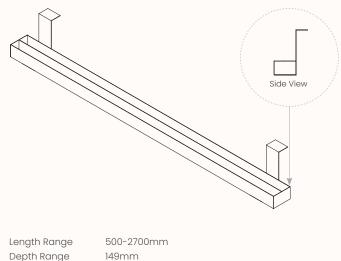
236mm 160mm

96mm Duct Mounted on Vertical Bracket Features:

The 96mm Duct can be fixed to the worktop using vertical brackets. The Vertical Brackets provide a smaller footprint and give flexibility in the mounting position and avoid other items under the worktop.



Dimensions:



Overall Height

149mm 160mm

96mm Powerblade

Features:

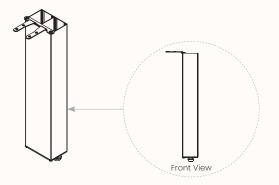
The 96mm Powerblade carries cables from the access floor to the 96mm Duct. The 96mm Duct can be fixed to the desk frame or the worktop (depending on the desk system). 96mm Powerblades are available in the following types:

 Silhouette 720H or 750H (suits any 96mm duct on Z-brackets or vertical brackets mounted to the worktop – therefore can be used on other desk frames such as Kissen, Epic Plus)

Finishes:



Dimensions:



Length Range
Depth Range
Overall Height

96mm 60mm Any height (Floor to workstation)



100 x 30 Powerblade & 100 x 50 Powerblade

100 x 30 Powerblade

Features:

100 x 30 Powerblade is designed to bring cabling in from the ceiling to the workstation. It can be fitted from floor or bottom of screen up to the ceiling. Can be compatible with \$30 screen as well.

Finishes:



Dimensions:



Length Range Depth Range Overall Height 100mm 30mm Any height (Can go to the ceiling)

100 x 50 Powerblade Features:

100 x 50 Powerblade is designed to bring cabling in from the ceiling to the workstation. It can be fitted from floor or bottom of screen up to the ceiling. Can be compatible with \$50 screen as well.

Finishes:

Powder coat: Black Warm Cool Warm Cool White

Dimensions:



Length Range Depth Range Overall Height 100mm 50mm Any height (Can go to the ceiling)